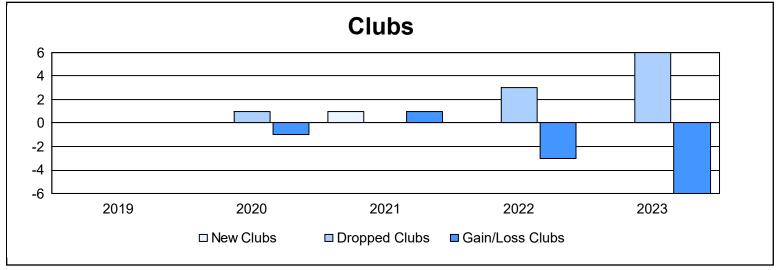
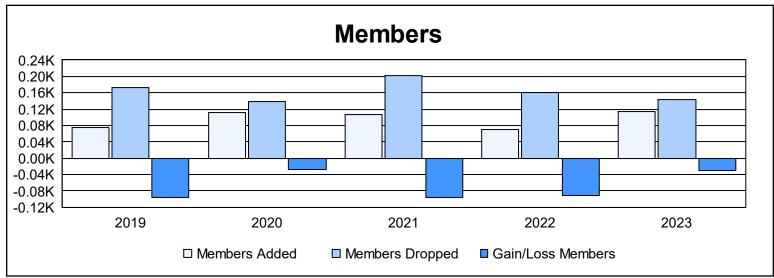
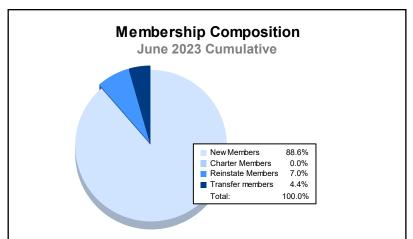
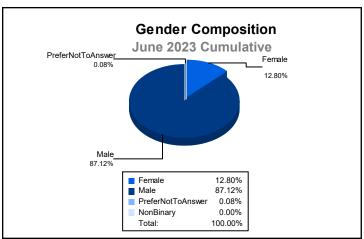
District 110AN As of June 2023 Cumulative

| Year | New Clubs | Dropped Clubs | Gain/ Loss Clubs | New Members | Charter Members | Reinstate Members | Transfer Members | Total Member Added | Total Members Dropped | Gain/ Loss Members |
|-----------|--------------|------------------|------------------------|----------------|--------------------|----------------------|---------------------|--------------------------|-----------------------------|--------------------------|
| 2018-2019 | 0 | 0 | 0 | 61 | 0 | 11 | 4 | 76 | 172 | -96 |
| 2019-2020 | 0 | 1 | -1 | 104 | 0 | 6 | 2 | 112 | 139 | -27 |
| 2020-2021 | 1 | 0 | 1 | 44 | 46 | 9 | 8 | 107 | 202 | -95 |
| 2021-2022 | 0 | 3 | -3 | 51 | 0 | 11 | 7 | 69 | 160 | -91 |
| 2022-2023 | 0 | 6 | -6 | 101 | 0 | 8 | 5 | 114 | 143 | -29 |
| Average | 0 | 2 | -2 | 72 | 9 | 9 | 5 | 96 | 163 | -68 |









MBR0065 Page 2 of 2 5/10/2024 0:26:53PM